

A Modernization Engineering Company

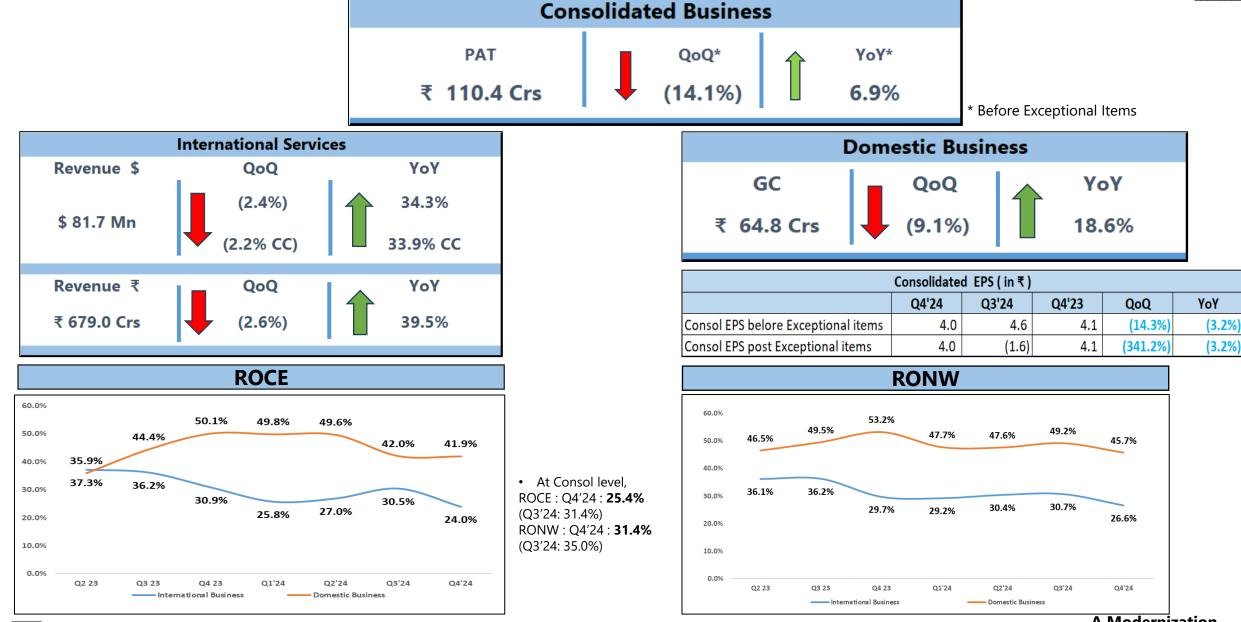
Q4 FY'24

## **Earning's presentation : Financial performance**

07<sup>th</sup> May 2024

## Q4 FY24 Performance Highlights





2 © Sonata Software Ltd, 2024. Confidential.

## Consolidated PAT

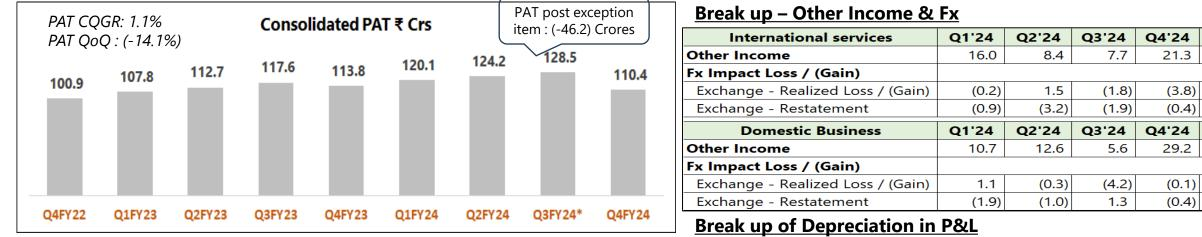
INR Crs	SONATA		

FY'24

53.5

(4.4)

(6.5) FY'24



#### **Other Expenses Movement:**

QoQ Movement	Amount	YoY Movement	Amount	An
Q3'24 Other Expsnses	186.1	FY'23 Other Expsnses	456.1	
Increase in Bad debts, compensated by	19.8	Increase in Bad debts, compensated by	10.0	
Increase in Other Income (Waiver by MS)	19.0	Increase in Other Income (Waiver by MS)	19.8	
Increase in contractors cost in Quant due to	12 5	Increase in contractors cost due to Quant		1
new projects	12.5	(No cost for Quant in FY'23)	223.0	
Increase in Sales Commission	9.9			
Increase in Sales promotion Expenses	1.0	Increase in Professional & legal Expenses	10.3	<u> </u>
(Sales Training & Slaes event)	1.0	(Quant due deligence and M&A Expenses)		
Q4'24 Other Expsnses	229.4	Increase in Sales Commission	18.4	<b>A</b>
-		Increase in Sales promotion Expenses	3.7	An
		(Annual Sales meet & Slaes event)	5.7	Int
		Q4'24 Other Expsnses	731.4	Ur

	Other Income	10.7	12.6	5.6	29.2	58.2
	Fx Impact Loss / (Gain)					
	Exchange - Realized Loss / (Gain)	1.1	(0.3)	(4.2)	(0.1)	(3.5)
	Exchange - Restatement	(1.9)	(1.0)	1.3	(0.4)	(2.0)
	Break up of Depreciation in P&L					
	Particulars		Q1'24	Q2'24	Q3'24	Q4'24
	Depreciation of Fixed Assets		10.0	11.6	11.6	11.7
nt	Amortisation of Intangibles		20.7	21.3	21.5	21.2
	Quant		16.8	17.1	17.2	17.0
5.1	Earlier acquisitions (Encore, GBW, Sopris &					
9.8	Scalable)		4.0	4.2	4.3	4.2
	Subtotal - International		30.7	32.9	33.1	32.9
3.0	Subtotal - Domestic		0.5	0.5	0.6	0.8
	Total			33.3	33.7	33.7

#### Break up - Amortization and Interest

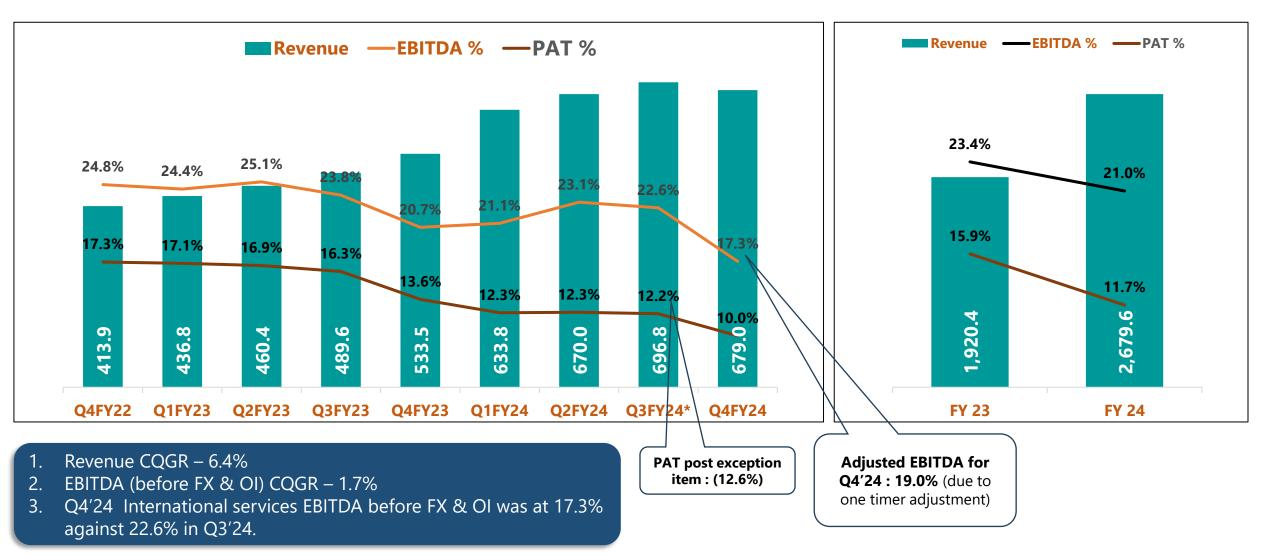
18.4	Particulars	Q1'24	Q2'24	Q3'24	Q4'24
10.4	Amortisation of Intangibles	20.7	21.3	21.5	21.2
3.7	Interest on Acquisition loan	6.5	6.9	8.1	7.8
731.4 Unwinding Interest on deferred consideration		11.3	11.1	11.1	10.1
/31.4	Total	38.6	39.3	40.6	39.1

Amortization and Interest : Interest on acquisition loan and deferred consideration (17.9 Crs) & Amortization of intangibles (21.2 Crs) in Q4'24 is at similar levels from Q3'24.

A Modernization Engineering Company

3

## International Services Financial Trend



#### Revenue No's are in INR Crs

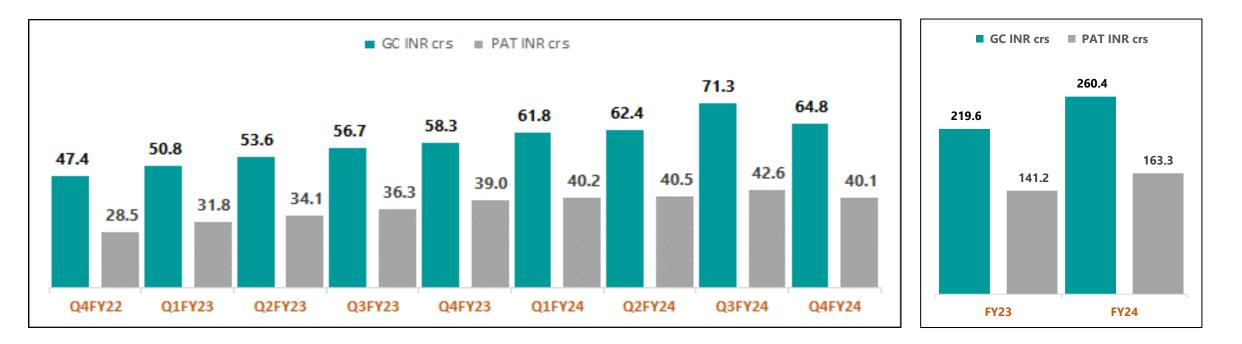


© Sonata Software Ltd, 2024. Confidential.



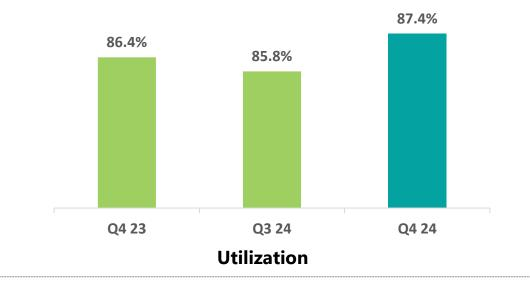
## Domestic Business Financial Trend

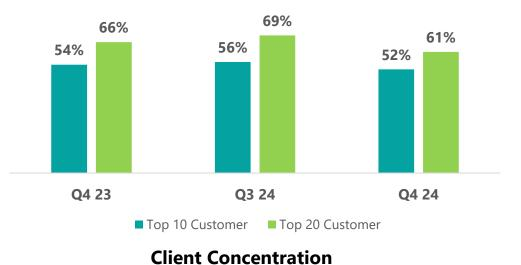


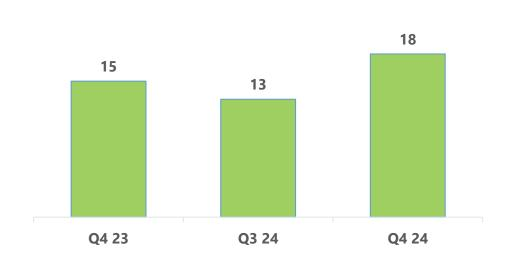


- Gross Contribution CQGR 4.0%
- Q4 FY'24 Gross contribution reduced (-9.1%)
- PAT CQGR 4.4%

#### International Services: Revenue Growth







New Customers added

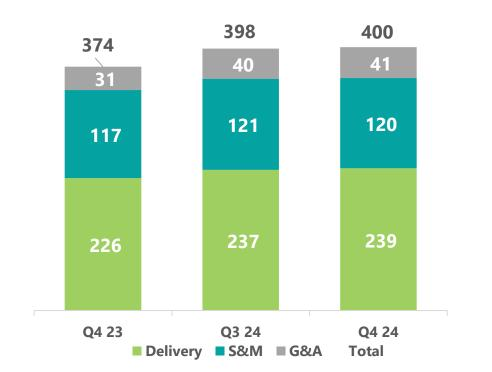


#### **No. of \$ Million Customers**

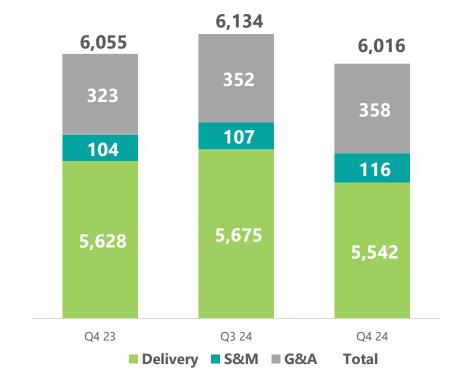
A Modernization Engineering Company

SONATA





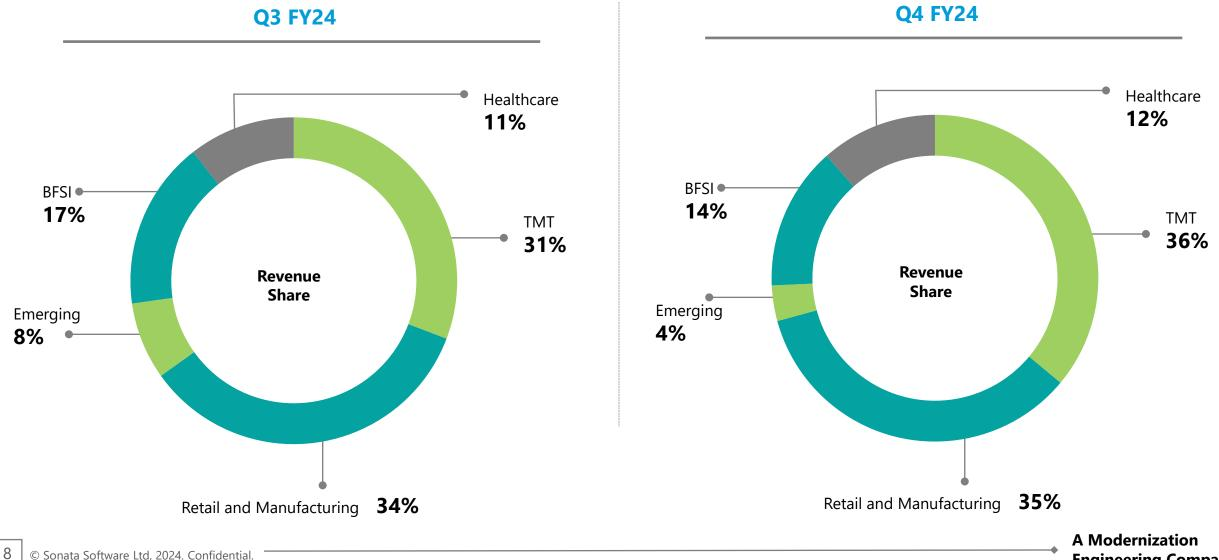
#### **Domestic Business : Headcount by Function**



#### **International services : Headcount by Function**

### International Business: Revenue by Verticals Mix



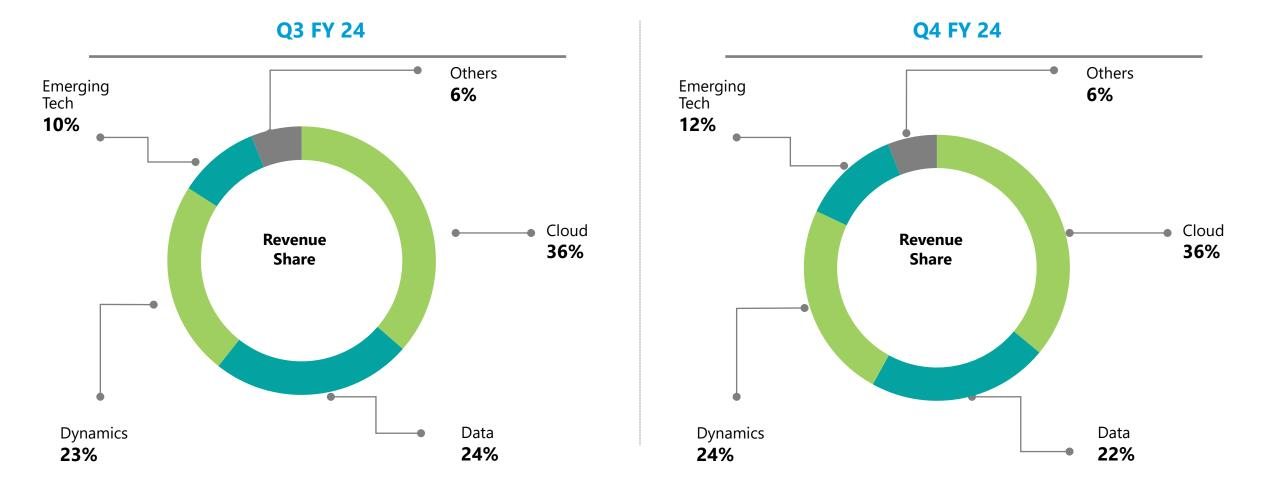


© Sonata Software Ltd, 2024. Confidential.

**Engineering Company** 

## International Business: Revenue by Top GTMs





# THANK YOU



