**CDP SCORE REPORT - CLIMATE CHANGE 2023** 




#### SONATA SOFTWARE LIMITED

Region	Asia	understand their sc categories require a scoring levels. This
Country/Area	India	progress towards en through benchmark peers, in order to co
Questionnaire	General	Climate Change go additionally receive Report upon reques
Activity Group	IT & software development	contact your account contact.

The CDP Score Report allows companies to understand their score and indicate which categories require attention to reach higher scoring levels. This enables companies to progress towards environmental stewardship through benchmarking and comparison with peers, in order to continuously improve their Climate Change governance. Investors will additionally receive a copy of the CDP Score Report upon request. For further feedback please contact your account manager or your key CDP contact.

#### Your CDP score

В

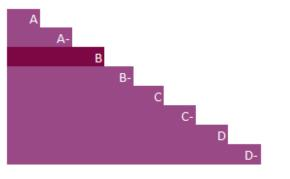


Asia

IT & software development

Global Average

## UNDERSTANDING YOUR SCORE REPORT



SONATA SOFTWARE LIMITED received a B which is in the Management band. This is higher than the Asia regional average of C, and higher than the IT & software development sector average of C.

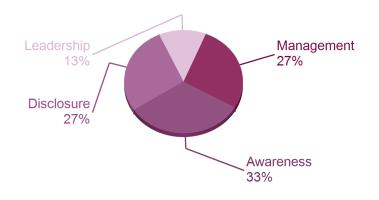
Leadership (A/A-): Implementing current best practices Management (B/B-): Taking coordinated action on climate issues Awareness (C/C-): Knowledge of impacts on, and of, climate issues

Disclosure (D/D-): Transparent about climate issues

### **ACTIVITY GROUP PERFORMANCE**

#### IT & software development

Your company is amongst 27% of companies that reached Management level in your Activity Group.



A sample of A-list companies from your Activity Group:

Capgemini SE

Fujitsu Limited

**NEC** Corporation

\*Please note that the peer group average scores are compiled with only investorrequested company scores CDP SCORE REPORT - CLIMATE CHANGE 2023

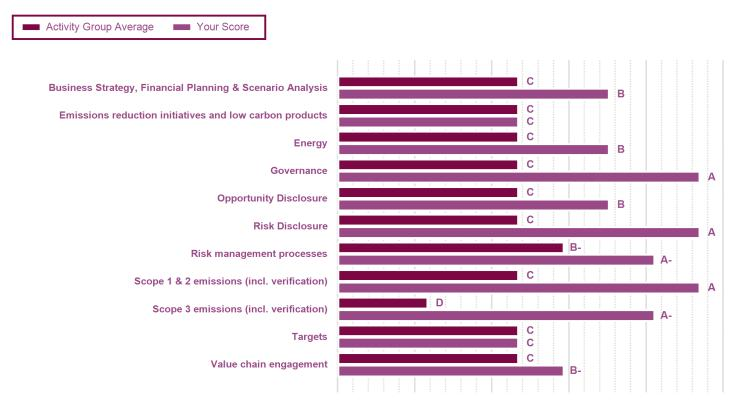
### **CATEGORY SCORES**



If a company scored a C or below, they will not have been scored for Management or Leadership points (the dark purple line represents this).

Please download the 'CDP Scoring Introduction' for more information.

# CATEGORY SCORES BENCHMARKING



Scenario analysis Yes, qualitative and quantitative

Each category score in the bar chart represents the progression within each scoring level. Some categories have not been included for category score breakdown as either not enough questions feed into these categories to give a representative score or they are not scored at both Management and Leadership levels. Scoring categories are groupings of questions by topic. They are sub-groups of the 2023 questionnaire modules and are consistent across all sectors. Weighting applied to each category varies across sectors to highlight the areas most important to environmental stewardship in specific sectors.

To find out more about category weightings for each sector, please download the <u>'CDP Scoring Categories and Weighting'</u> documents.