

Sonata Software

Investor Presentation

Q4′22

Sonata - A Snapshot



The Company	36 YEARS as a IT Solutions Provider	\$740+ M REVENUE 23% 3 Yr. CAGR	5100+ TEAM across US, Canada, EU, Asia, ANZ, Japan, Malaysia, and China	ا بع ۱۹	IMI L5, ITIL O certified	
Industry Focus	CPG & MFG Consumer Goods, Industrial Goods, Wholesale CPG & RETA Apparel, Goods, G Hyperm	Hard TO, OTA, rocery, Airline, Rail,	Oil & Gas, Specialty Ag	AGRI & COMMODITY gri manufacturers & commodity Traders	SOFTWARE VENDORS ERP, SCM, Retail, Travel	
Competencies	DIGITAL Omni-channel, Mobility & IoT, Analytics, Cloud	APPLICATION LIFECYCLE SOLUTIONS ADM, Testing, IMS Managed Services	PLATFORM IP Brick & Click Retail, Rezopia Digital Travel Modern Distribution	INFRAS SOI , Software, 0	INOLOGY STRUCTURE UTIONS Cloud, Server & stems Integration	
Credentials	CUSTOMERS Global Top 5 – Leisure Travel Co, Grocery Retailer, F&B CPG Co, Software Co	TECHNOLOGY Microsoft, SAP, Oracle, Open Source, IBM	Strategic acquisitio and investments Microsoft – Inner Circle SAP Pinnacle Award, Microsoft Country Partr of Year India	e, National Listed F	FINANCIAL National Stock Exchange Listed Public Ltd Co	

A Global IT Solutions Organization, with focused Industry Verticals, versatile Portfolio of Services covering wide range of Technologies and delivering value through our unique Platformation[™] approach

© Sonata Software Ltd, 2022. Confidential.

Sonata Vision



A world class firm that is a benchmark for Catalyzing Business Transformation for our Clients, Fulfilling Employee Aspirations & Caring for our wider Community

> through Depth of: Thought Leadership Customer Centricity Execution Excellence



For the Customers

IT Partner of choice for transformation thru deeper industry, technology & customer focus



For the Employee

A fun & fearless environment where the potential & passion for work flourishes

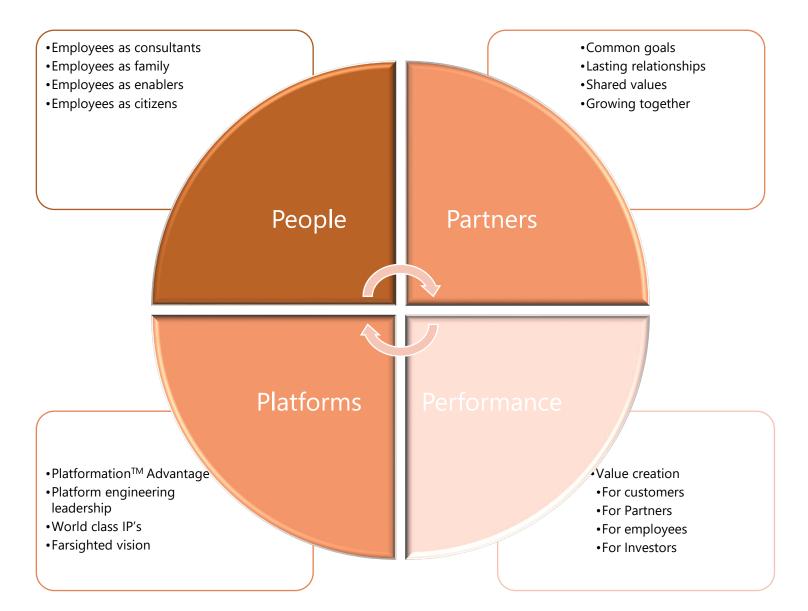


For the Community

CSR initiatives to support IT needs of projects with Social impact

Sonata – In 4 'P's





Vertical Focus



- Retail, travel, Distribution & CPG, ISV, Commodity Trading, and Services Industry – Field Services
- IP Brick and Click, Modern Distribution, Agri Business, Rezopia, Service Industry, GBW
- Platform led Digital Transformation
- Track record

What is different about Platformation[™] as a tool for Digital Transformation



- Sonata's structured process for Platformation comprises the following :
 - Digital Business Process Library & Identification
 - Customer Digital Agenda led based approach
 - Platform Maturity Assessment (Separate Business & Technology maturity assessment)
 - Marchitecture[™] aligned to CDAT
 - Platform Characteristic Requirements (With a 16 point Framework)
 - Technology Architecture to achieve the Platform Characteristics
 - Cloud Engineering (Cloud Native Development)
 - Data Platformation Methodology (Structured Assessment of Data Infrastructure & Platform)
 - Accelerated Platform Engineering (Solution Accelerators)
 - IPs aligned to Platformation[™]
- 4 Years of Proven Success, Only methodology that remains relevant in an everevolving landscape for a company looking at digital transformation



OPEN

Sonata's approach to Digitizing business using platforms

PLATFORMATION™

Platforms - the secret behind the digital economy's most successful companies









airbnb

amazon.com





Approaches to achieve Platformation[™]



Sonata READY

 End-to-end, industryspecific digital business platforms

Sonata ACCELERATE

 Deploy popular horizontal platforms adding required functionality

Sonata CUSTOM

 Engineer custom platforms that deliver unique digital capability and scalability

Omni channel reservation system for a large Australian rail network built on a travel platform ensuring seamless booking experience Versatile retail store and e-Commerce integration for a US fashion brand ensuring scalable, omnichannel shopping experiences A US-based travel company innovating on membershipbased business models, increasing bookings by 200%, and scaling service 6X



Engineering Excellence

Focused approach

- Industry Specialization
 - Retail, travel, distribution & CPG, ISV, Commodity Trading, and Services Industry – Field Services
- Expertise through IP's
 - Brick and Click, Modern Distribution, Agri Business, Rezopia, Service Industry, GBW
- Proprietary & proven approach to Digital Transformation
 - Platform led across Data, Cloud, Modern Technologies, Mobility, Digital Assurance, Devops



30 Years	18 Gold certified & 8	360^o Partnership
MICROSOFT PARTNER	Advanced specializations	Product Engineering,
GISV, ISP, CSP, ISV Dev Centre, SI.	Skills in Dynamics 365, Azure,	Professional support, Delivery,
Country Partner India 2014, 15, 17.	Power BI, Cortana, .Net,	LSP partner for MS, MCS and
Global alliance footprint	Mobility	ISV/SI ecosystems.
INDUSTRY DIGITAL TRANSFORMATION for Retail, Consumer goods, Distribution, Agri Products, Field Service, Travel, ISV	PLATFORM IP ON MS DYNAMICS & AZURE Brick & Click, Modern Distribution, Commodity Trading, Rezopia, Kartopia, Halosys, Rapid	STRATEGIC ACQUISITIONS Scalable Data Systems, Sopris Systems, Encore Systems, GBW, & IBIS Inc
2500+ TEAM	Clients	Recognition and Awards
On Microsoft Technologies	ACROSS THE GLOBE	Inner Circle member 2021-22,
with	USA, Europe, Asia, India,	Partner of the Year, India for
1200 + on Microsoft Biz Apps	Australia, Middle East	BizApps 2021-22



Delivering value through our innovative engagement models



Customer-Specific Center of Excellence

- Governance
- Leadership role
- Strategic metrics

Value Co-creation

•

- SLAs and outcomes
- Co-investment in IP

TECHNOLOGY | SKILLS | ASSETS | PROCESSES

Charter

Domain Knowledge | Technical Knowledge | Knowledge Management | Innovation | Process & Capability | Reusability

Commercial Models: Project-based | Outsourced | Output-based

Build-Operate-Transfer | Turnkey-managed | Joint Venture



With a team nurtured to make a difference

Deeper roles	Regular exposure to newer technologies, evolving business scenarios, and building cross-functional expertise
Customer impact	Continuous exposure to clients to assess business impact of solutions delivered
Freedom to contribute	Our flexible working style encourages ideation within broad boundaries
Growth	Early identification, mentoring, and nurturing of talent for growth by senior leaders

We need to take a pause and appreciate the drive and determination we have seen from every player on what is a complex effort and delivery. We commend you all for your effort...keep up the good work!

Director – Platform Systems, US Travel Leader





Strong Execution



International Services

- Platformation[™], IP & Alliance led growth
- Stronger & Deeper revenue mining from existing customers
- Strong Pipeline and Acquiring new clients
- Strong sales hunting leading to acquiring of new clients
- Margin levers -platformation driven execution, onsite and offshore mix, utilization and revenue per person
- High-end digital services

Domestic Business

- Very large deals, Consistent absolute gross margin growth
- Strong Customer Retention
- Consistent growth in Marker share
- Established Customer Base
- Strategic shift towards cloud
- Addition of new strategic business lines for expansion
- Multi year annuity license sales
- Time tested risk and credit management
- Consistent growth of absolute profitability, positive cash flow with zero increase in working capital investment
- Globally leading ROCE and ROE



Focus on high revenue rate realization and high margins business

Focus on Reduction of DSO days

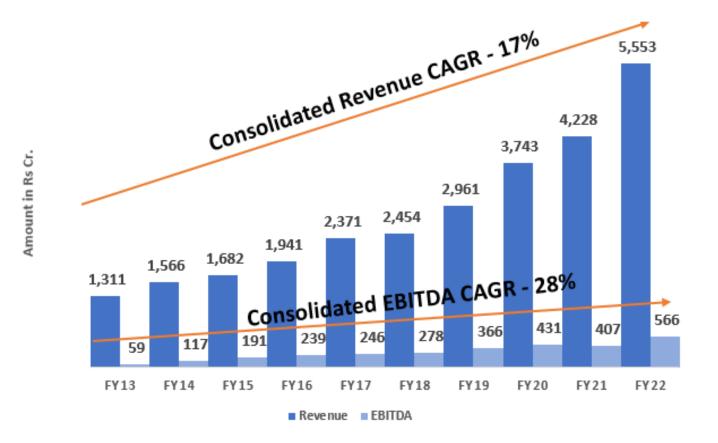
Very strong positive cash generation and cash position

Industry leading ROCE and ROE

Sound capital allocation



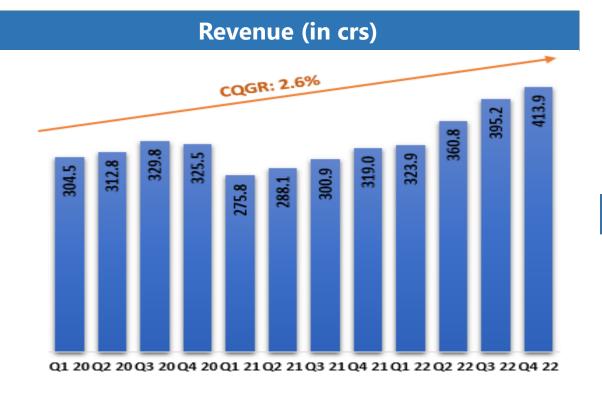
Consolidated Revenue & *EBITDA



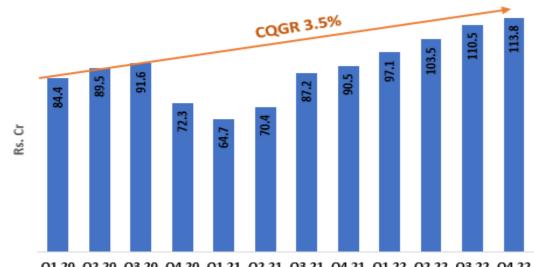
*Consolidated EBITDA for FY22 is adjusted for one off item of INR 22.9 cr which pertains to gain associated with write-off of Earn out provision.

International Services Revenue & EBITDA trend for last 12 Quarters





EBITDA (in crs)



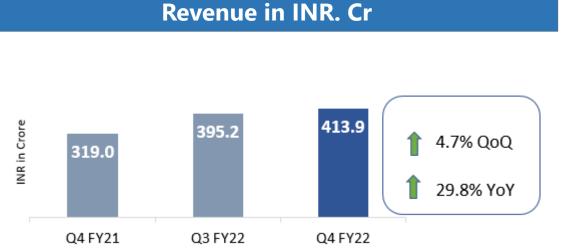
Q1 20 Q2 20 Q3 20 Q4 20 Q1 21 Q2 21 Q3 21 Q4 21 Q1 22 Q2 22 Q3 22 Q4 22

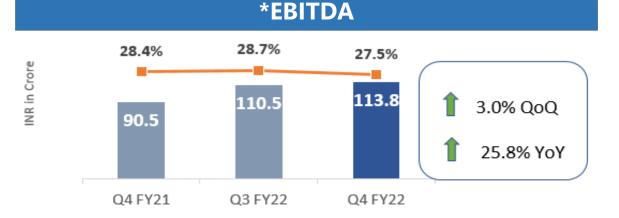
EBITDA for Q4' 22 is adjusted for one off item of INR 22.9 cr which pertains to gain associated with write-off of Sopris Earn out provision.

Adjusted EBITDA % (excluding one-off item, other-income and FX) for FY22 was at 24.4% and for Q4'22 was at 24.8%.

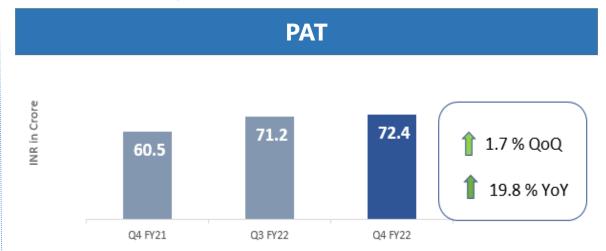
Financial Performance of International Services – Q4 FY22







*EBITDA for Q4' 22 is adjusted for one off item of INR 22.9 cr which pertains to gain associated with write-off of Earn out provision.



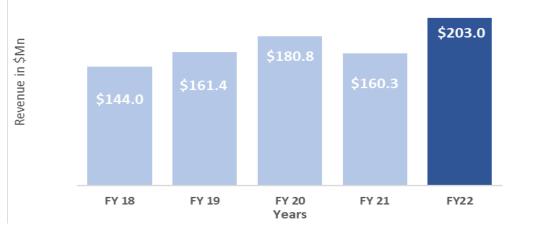
Revenue in \$ Mn

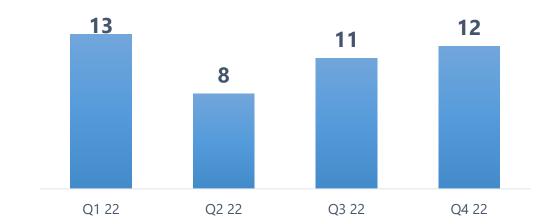


International Business Revenue Growth



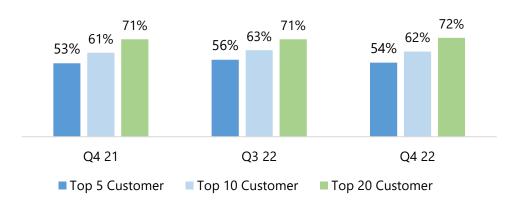
Revenue in \$Million



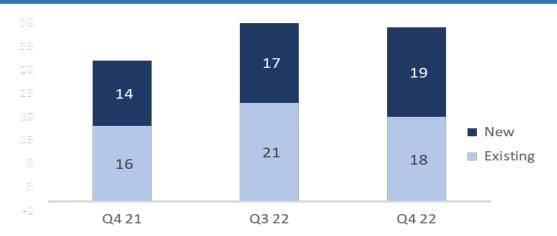


New Customer added

Client Concentration



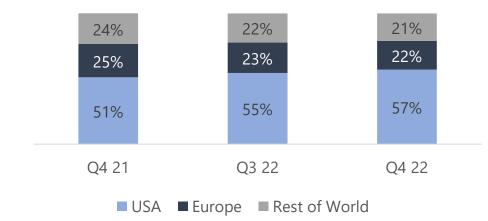
No. of \$Million Customers



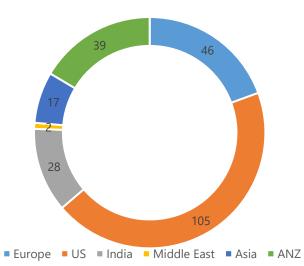
Operational Performance – Q4 FY22



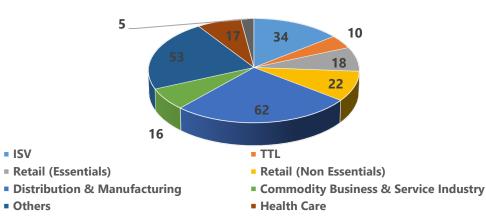
Revenue by Geography



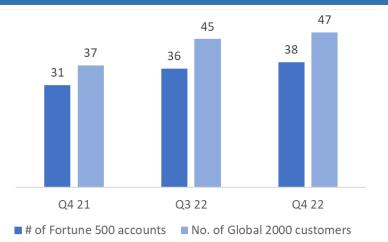
No. of Customers by Geo



No. of Customers by industry



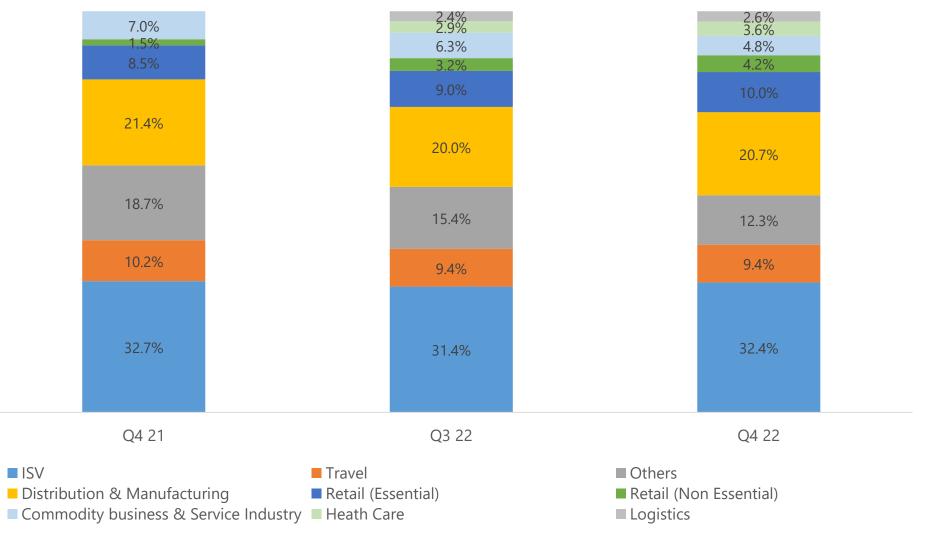
Customer Category



© Sonata Software Ltd, 2022. Confidential.

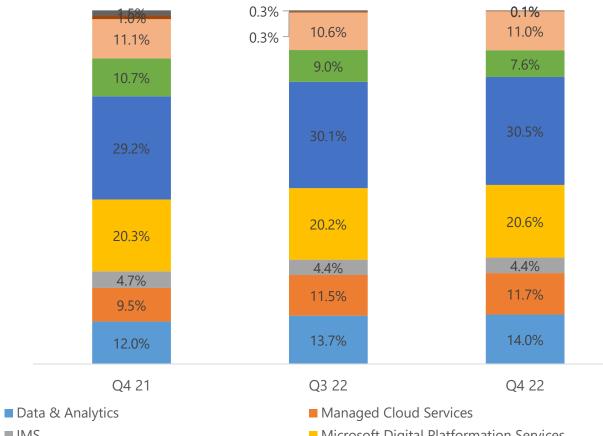


Revenue by Vertical Mix





Revenue by high end Service Mix



Service Mix	QoQ Trend				
		Q1'22	Q2'22	Q3'22	Q4'22
Data & Analytics	7.1%	10.9%	12.0%	12.0%	6.7%
Managed Cloud Services	12.3%	3.4%	22.9%	16.1%	6.0%
IMS	1.8%	-2.8%	11.1%	4.5%	5.5%
Microsoft Digital Platformation Services	9.1%	2.5%	9.5%	7.9%	6.3%
Microsoft Dynamic Services	11.1%	1.9%	11.5%	10.4%	5.8%
Modern Validation and Dev Eng Mgmt Ser	-2.3%	-6.8%	11.8%	-1.8%	-12.3%
Open Source Digital Platform Services	12.2%	6.1%	4.4%	5.5%	7.8%
Other ERP Services	-37.9%	-18.8%	-16.7%	-46.0%	-57.1%
Other Services	-19.1%	-52.0%	-5.0%	-46.0%	-48.5%

■ IMS

Microsoft Dynamic Services

Open Source Digital Platform Services

Other Services

Microsoft Digital Platformation Services

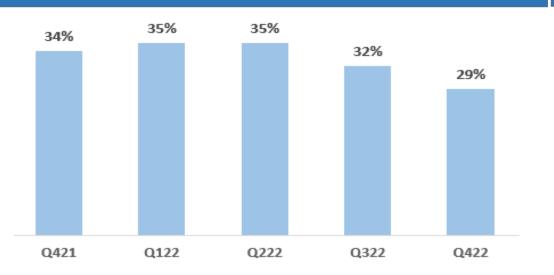
Modern Validation and Dev Eng Mgmt Ser

Other ERP Services

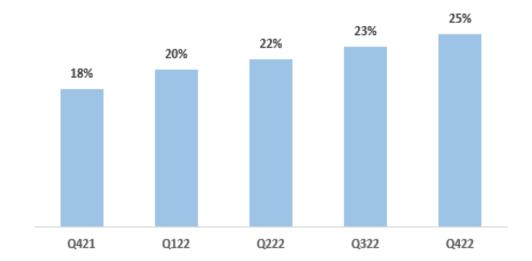
International Business



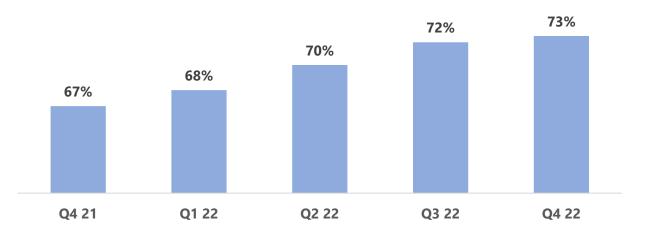
IP Led Revenue %



Platformation[™] Revenue %

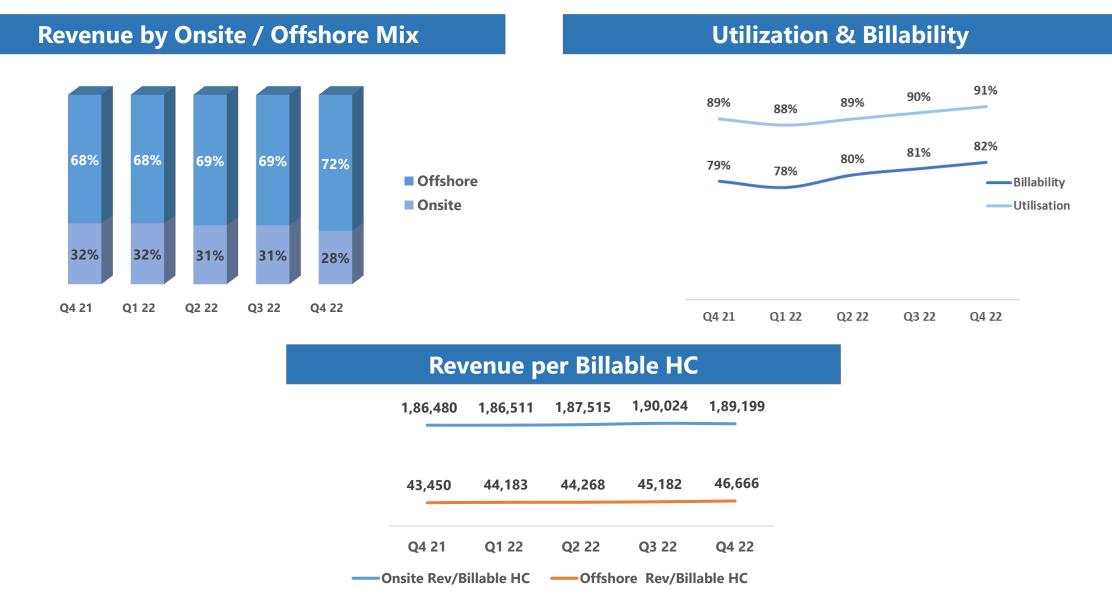


Digital Revenue %



International Business - Revenue Enablers



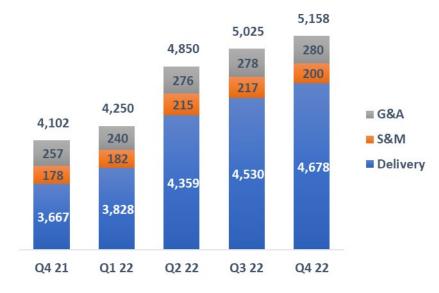


Human Capital



Overall Headcount

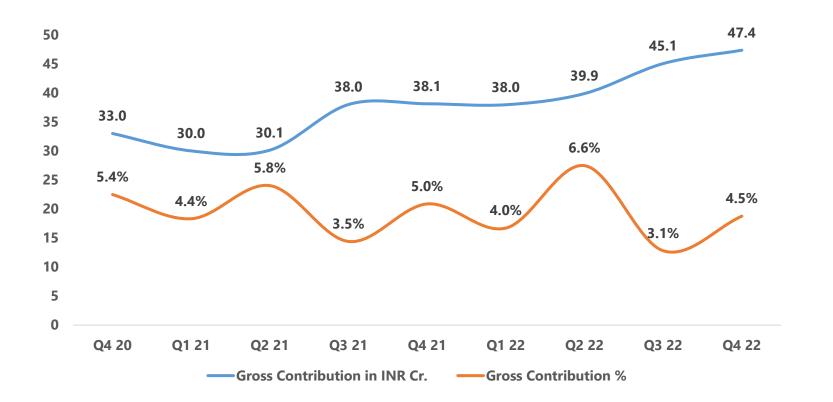








Domestic Business – Gross Contribution

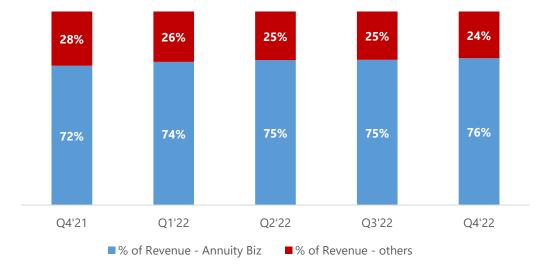


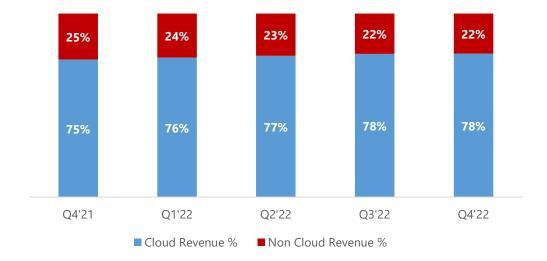
Domestic Business - Revenue



Domestic Revenue (Annuity/Others)

Domestic Revenue (Cloud/Non Cloud)



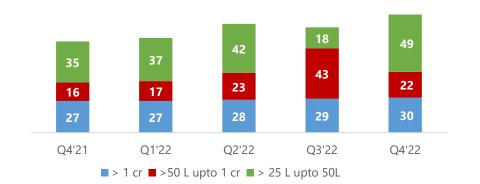


Domestic business major revenue contribution from multi year annuity enterprise sales

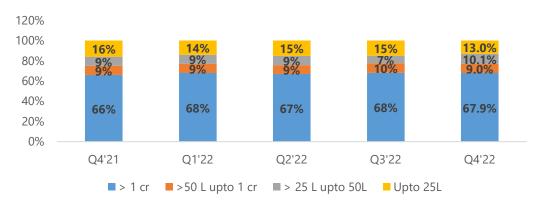
Domestic Business - Gross margin Analysis by customers





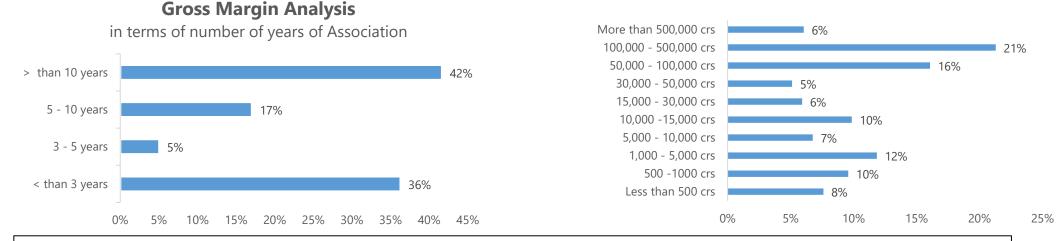


Domestic Customer by GC %



Gross Margin Analysis

in terms of Customer's revenue



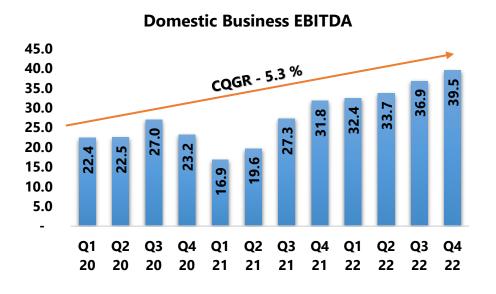
Top ~ 58 customers contribute to about 80% of Gross Margin Strong customer retention - ~ 59% if Gross Margin contributed from customers associated for more than 5 years Established customer base - ~83% Gross Margin from customers with revenue greater than 1,000 crs

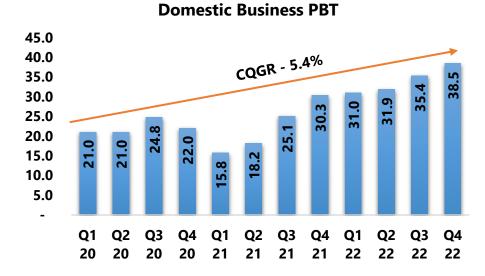
Calculated based on annualized GC

EBITDA, PBT and PAT – Last 12 Quarters

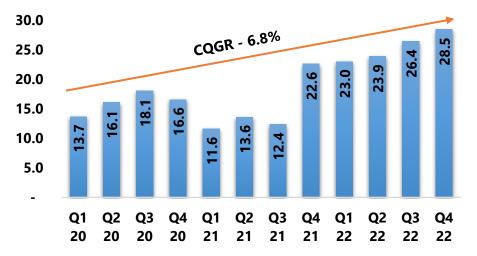


Domestic Business





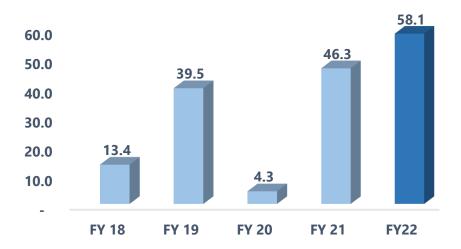
Domestic Business PAT



Strategic Investment (In crs)







IP & R&D Investment



S&M Investment

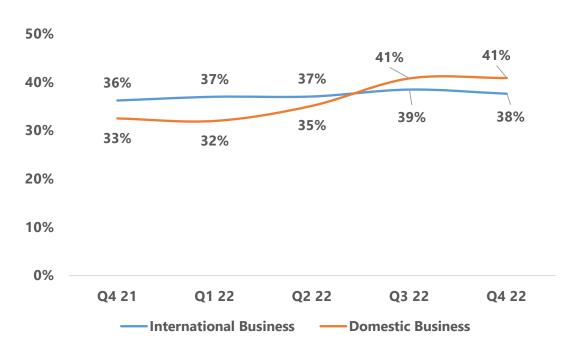


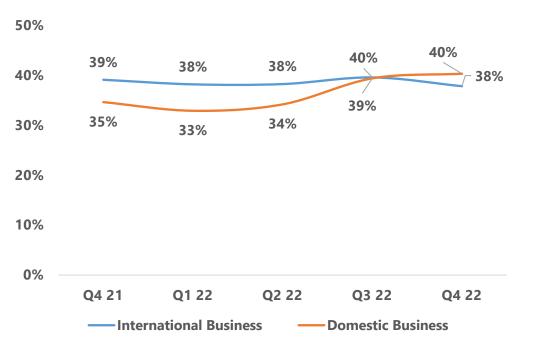
Lower S&M cost in FY22 due to reduction in travel cost

International and Domestic ROCE & RONW



ROCE





RONW

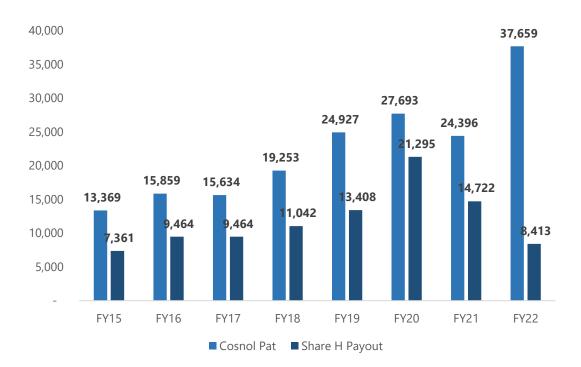


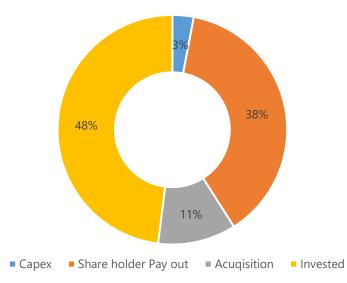
To be verrified



Capital Allocation (INR Lakhs)

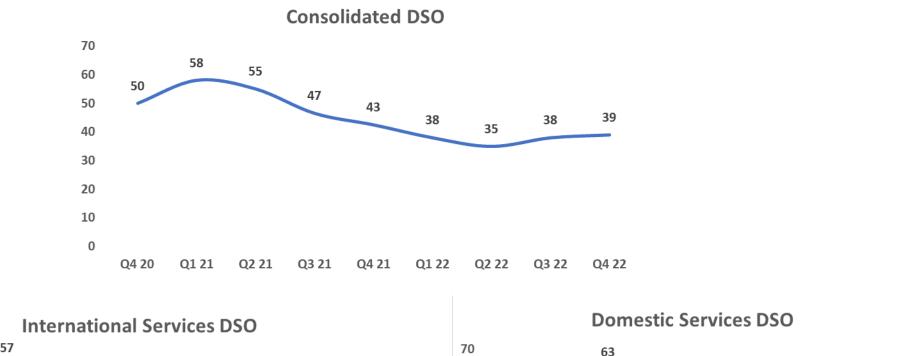
Cash Deployment

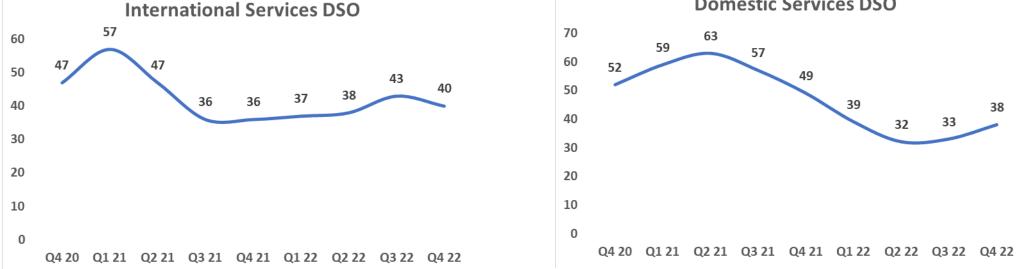




Days Sales Outstanding



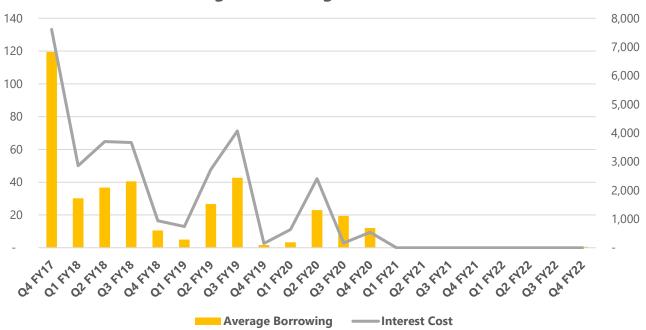




33

Credit Management – Domestic Business





Average Borrowings & Interest Cost

