

PLAY BIG

# Investor Presentation

Q4 FY'23

# Sonata At A Glance



Data

**Dynamics** 

**Digital Contact Center** 

We are a Modernization and a Digital Engineering company powered by our unique **PLATFORMATION™** framework.

The Company **Delivering Outcome-based Modernization Services** Cloud **35 YEARS** IT Solutions Provider \$925+M Revenue Managed Services 14.3% CAGR across 10 years Listed (SONATSOFTW) **Robust Balance sheet** Q 6400+ Employees

Automation

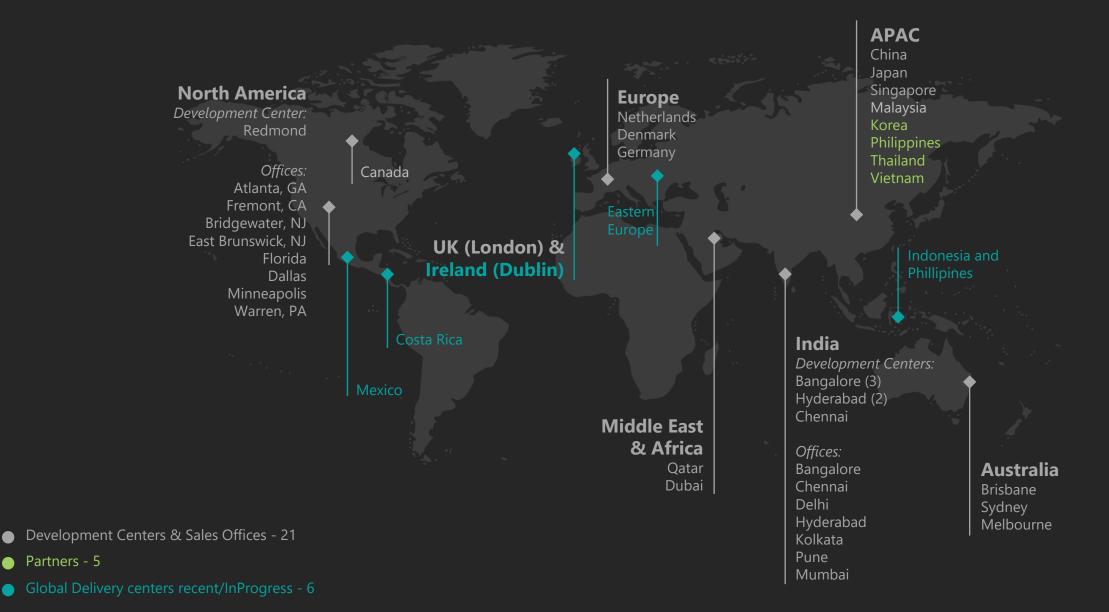
Across US, EU, Asia & ANZ Powered by Unified Engineer Program (UEP)



**Digital Transformation** 

# Serving Our Global Clients With Right Talent Mix (Global & Local Talent)

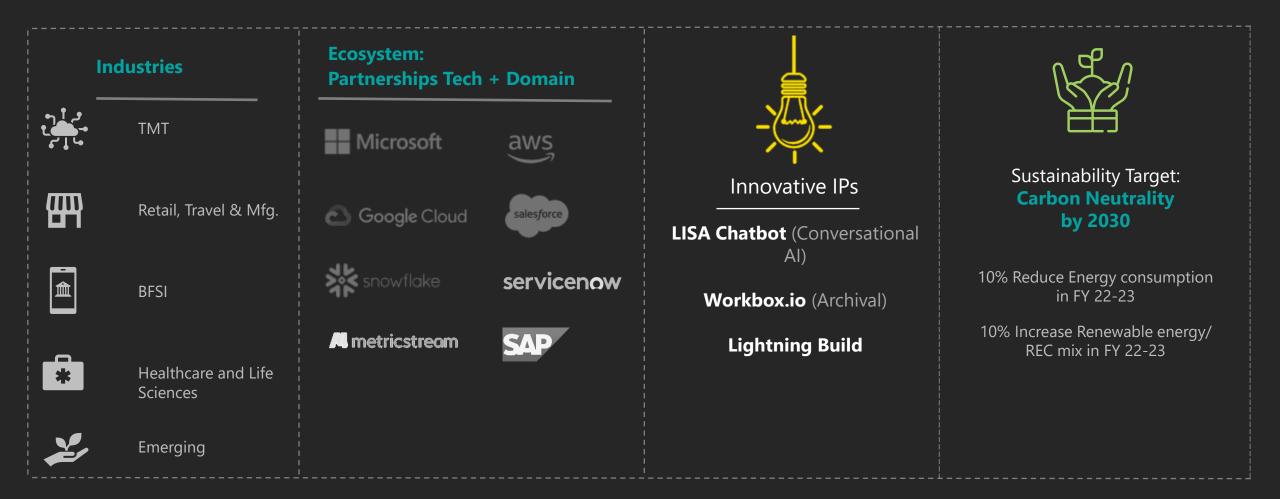






# Key Verticals, Partners, IPs













# Creating Value For Our Shareholders



#### Total Return to Share Holders

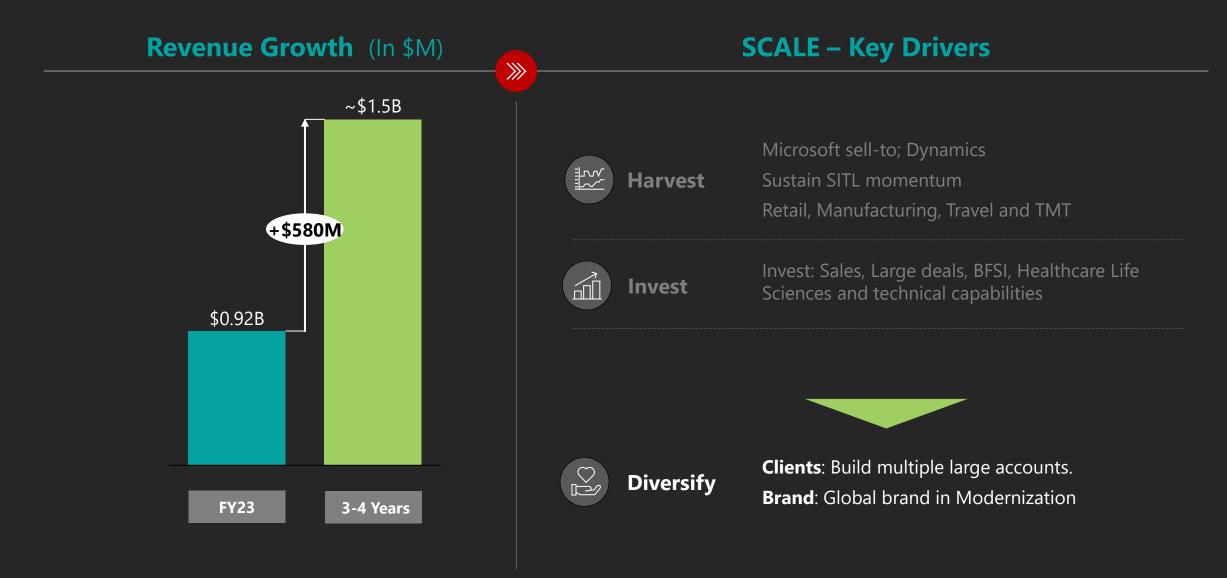
	1 Yr	5 Yrs
Stock Price Return %**	36%	318%
Dividend Yield# %	2%	6%
* Till March 31, 2023		

Market Data			
NSE Symbol SONATSOFTW			
Market Cap**	\$ 1.4B		
* 1 USD = INR 82.2 ** Market cap as on 31st Mar'23	# Annualized		



# Our Performance Vision For Sonata







## Our Objective and Goal



# **Objective:**

Be the fastest-growing Next-gen Digital Engineering firm delivering Modernization outcomes for enterprises

# Goal:

International business Revenue of \$ 0.5B by FY 26 end @ EBITDA of early 20's



© Sonata Software Ltd, 2023. Confidential.

### We Have Made Some Big Moves....





Acquisition Quant Systems Inc Winning

Large Deals

SONATA




D&I: Building Diverse Global Firm



# Sonata Acquires Quant Systems Inc











Quant Systems Inc.

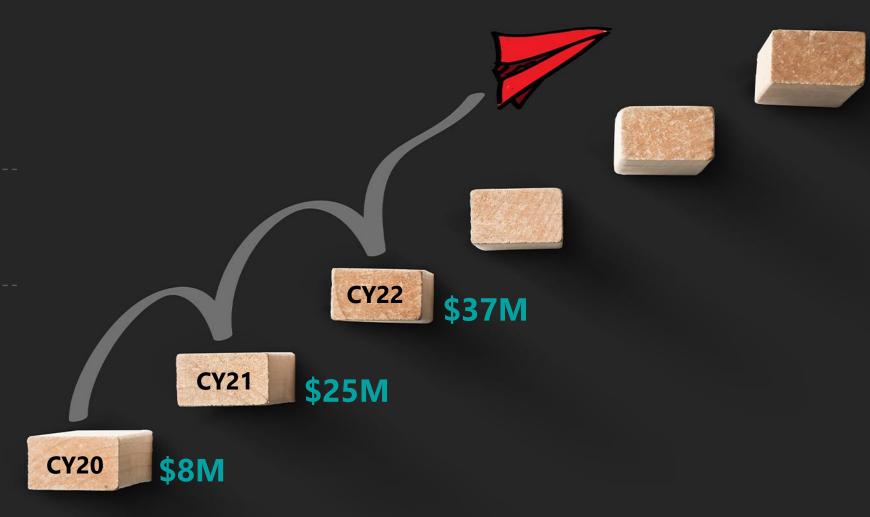
# **BFSI & Healthcare**

Enterprise Data & Cloud

**\$37M** Revenue 35%+ EBITDA

# 300+ Engineers

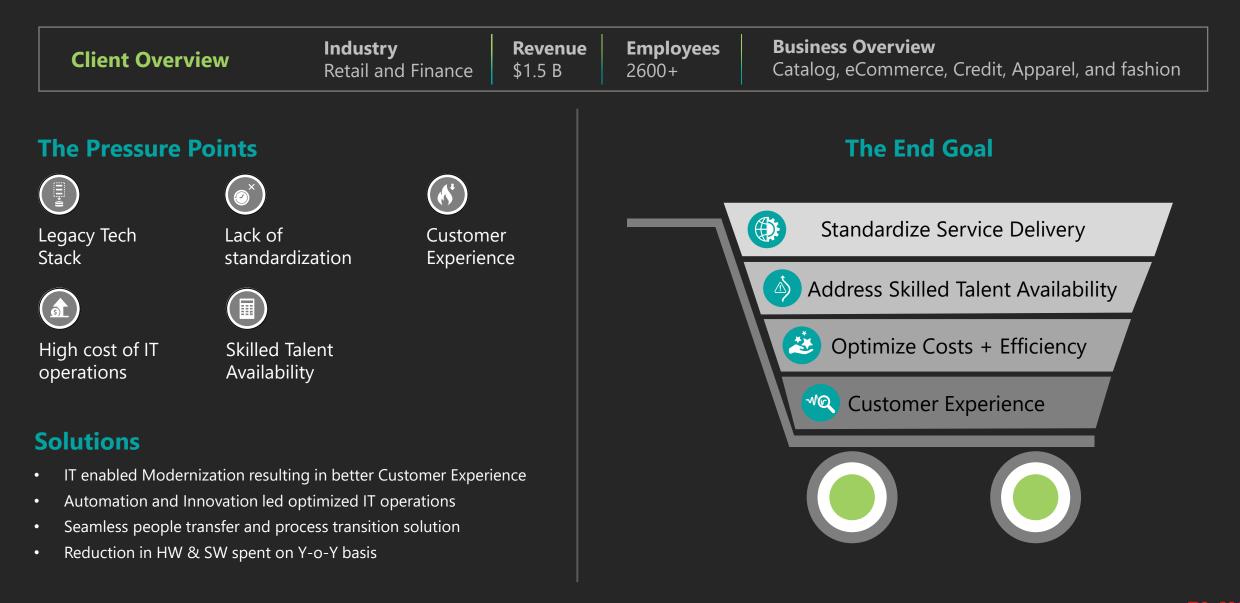
Across US, India, Mexico, Costa Rica





# \$160M – Over 10 Years - Modernization Deal









Proud Associate Partners Of Mumbai Indians In WPL!





# A Diverse Global Leadership Team Aligned For GROWTH

### **D&I Council**



Xinwen Liang China



Anthony Lange North America



Santos Jha

Naseebunnisa Abdul North America



Sundaralata A India





Sathish K Nuggu

# Digital Engineering Led Platform Modernization



Sonata's Modernization Services helps in creating digital businesses with connected ecosystems to improve Business agility, Experience and Productivity

Modernization		Adoption	Optimization		
Cloud Apps Modernization	Data & Analytics	Microsoft Business Apps	Service Experience Transformation	Hyper Automation	Managed Services
<ul> <li>Application Modernization and Cloud Native Digital Engineering</li> <li>Cloud Infrastructure Modernization</li> <li>Application Migration to Cloud</li> </ul>	<ul> <li>Data Platform Modernization</li> <li>Database migration to Cloud</li> <li>Data Strategy and Consulting</li> <li>Data Privacy, Governance and Compliance</li> <li>MDM – Customer, Supplier and Product</li> <li>Advanced Analytics and Adaptive Al</li> </ul>	<ul> <li>Business Apps Modernization- AX, GP, NAV, CRM, Legacy</li> <li>Industry Transformation – Consulting, IP led Engineering Services</li> <li>App innovation and automation on Power Platform</li> <li>Managed Services and Support</li> </ul>	<ul> <li>Digital Contact Center</li> <li>Intelligent IOT Driven Field Service</li> <li>Customer Experience Assessment and Measurement</li> <li>Omnichannel Customer Experience</li> <li>Human Centered Design and UX services</li> </ul>	<ul> <li>Business Process Automation – AI &amp; RPA</li> <li>Multi-Cloud Devops Implementation</li> <li>IT Process Optimizationion</li> <li>Digital Assurance and Testing Automation</li> </ul>	<ul> <li>Infrastructure and Operations</li> <li>Application Managed Services</li> <li>Microsoft Cloud Support (Expert MSP Partner)</li> </ul>



# Microsoft Relationship – Jointly Driving Customer Success

Award 2019-2020"

For winning new D365 customers



			Competency Name	Status
30 Years	400+ Clients	\$350+ Million	Application Development	Gold
Microsoft Partnership	Across The Globe USA, Europe, Asia, India, Australia, Middle	Per Annum Revenue To Microsoft	Application Integration	Gold
		21.9% YoY Growth , Cloud Mix 73.4%	Cloud Business Applications	Gold
	East		Cloud Platform	Gold
			Cloud Productivity	Gold
2500+ Team	00+ Team 18 Gold Certified Joint Execution		Collaboration and Content	Gold
On Microsoft Technologies	Competencies.	Microsoft Fasttrack, Global Delivery, Microsoft Consulting Services e Expert MSP,	Communications	Gold
On Microsoft Technologies	<b>10 Advanced Specialization</b> Dynamics 365, Microsoft Azure Expert MSP, Data Analytics, Teams, CAF, M365, Azure		Data Analytics	Gold
			Data Platform	Gold
			Datacenter	Gold
			DevOps	Gold
			Enterprise Mobility Management	Gold
Sales Process Go To Mar	Industry Clouds	Industry	Enterprise Resource Planning	Gold
	<b>Go To Market</b> Retail, Sustainability, Manufacturing	Digital Transformation	Messaging	Gold
		Retail, CPG, Manufacturing, Telecom,	Project & Portfolio Management	Gold
		Healthcare, Hi-tech, BFSI	Security	Gold
			Small & Midmarket Cloud Solutions	Gold
			Windows and Devices	Gold
Winner <b>"Technology Partner</b>	Winner <b>"Microsoft US Eagle</b>	Member 2022/2023		

a Software Ltd, 2023. Confidential. 🛛 ——

INNERCIRCLE

for Microsoft Business Applications

of the Year - BizApps"

# Our "People-First" focus



# 88%\*

# say Sonata is a great place to work





### What it means for our people:

- 1. Career growth: 70% leaders from within
- 2. Average tenure: Middle managers 9+ years and Senior managers 13+ years
- 3. Learn new technologies leading and bleeding edge
- 4. Diversity and Inclusion
- 5. Stability and security



17

# Success Stories (1/2)... Leveraging Cutting Edge AI Tech - GPT



#### **The Pressure Points**

- Accelerate the ability to bring new products and features to the market
- High quality Right first time in a complex engineering ecosystem

#### Solutions

Applying the Large Language Model through OpenAI GPT3 services

- Utilizing a natural language processing (NLP) model to process user inquiries and retrieve answers
- Generating unit test cases and increasing test coverage; hyper automation
- Real-time system monitoring and remediation

#### Results

- Reduced response time for inquiries by 50%
- Reduced average resolution time by 75%.



# Success Stories (2/2)... Cruise Control



<b>Client Overview</b>	<b>Industry</b> Travel & Tourism	<b>Revenue</b> \$18.53 B	Fortune 500	Line of business	<b>Destination</b> 160
		ם ככ.סו ק		0	100

#### **The Pressure Points**

- Disparate monolithic systems across multiple markets
- Lack of real time pricing and configurable dynamic packaging
- Volatile sales volumes
- Expensive infrastructure and operations cost

**Solutions** 

- Creation of modernized BI with a cloudbased on-demand warehousing solution
- Development of a data mesh and innovative ML models on AWS for domain-centric services
- Implementation of serverless adapters and intelligent caching for dynamic flight combinations – MACH architecture
- Implementation of a modernized "selling platform" on AWS
- Execution of end-to-end automation with DevSecOps and DataOps

#### Results


- Seamless expansion to 3 geo-markets
- Data-driven dynamic package configurations
- Improved business opportunities and ~70M GBP op-ex saving/annum



# Key Recognitions !





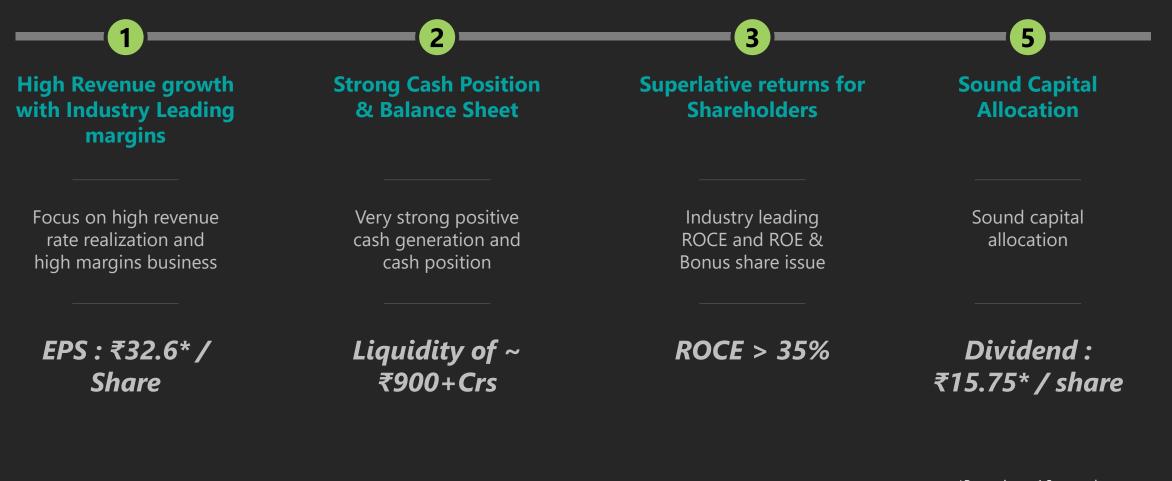






# Financial Management





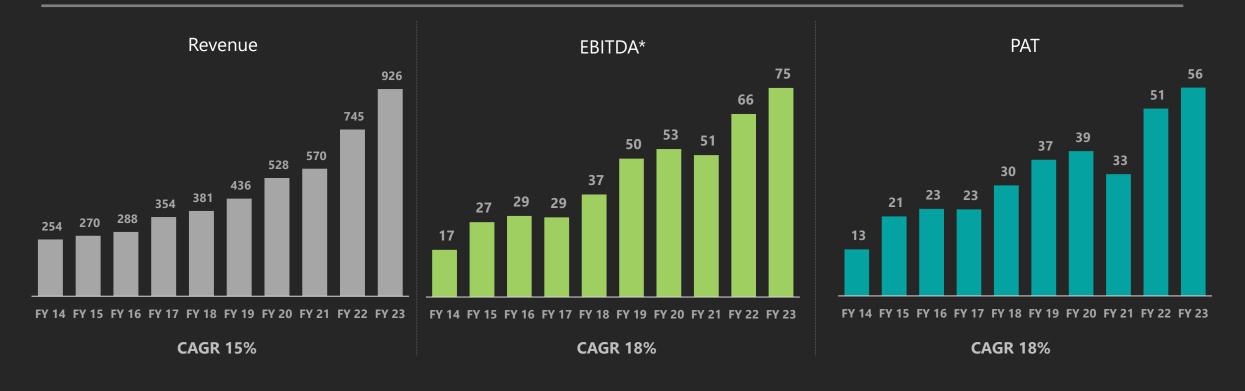
\*Bonus issue 1:3, record date - Sep 10, 2022



## Consistent Growth Over Last 10 years



#### Consolidated Revenue & profitability (\$Mn)



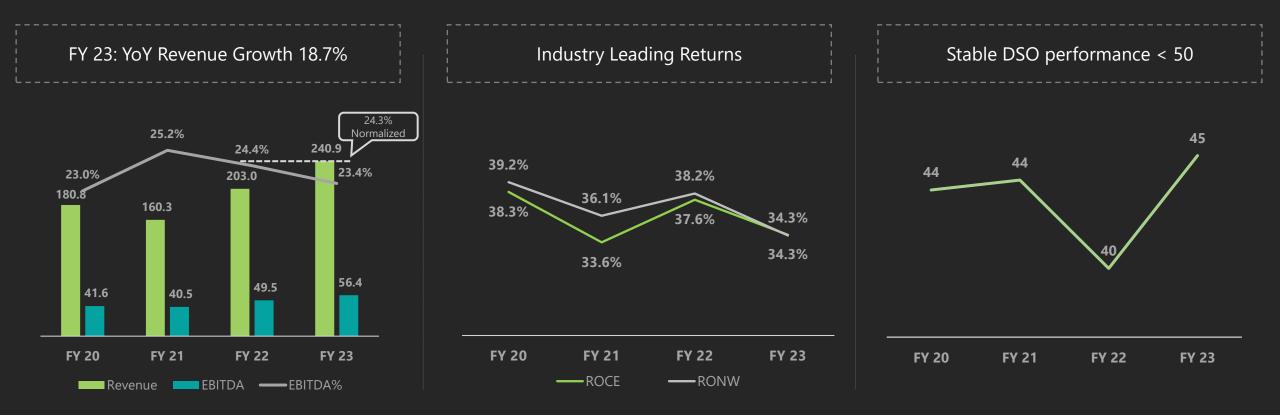
#### Predictable and resilient growth trajectory

\*Before OI and FX



# International Services - A Sustainable, Resilient Recovery After COVID-19



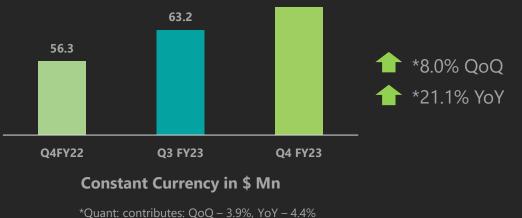


#### Accelerated growth and higher quality returns through diversified offerings



## Financial Performance Of International Services – Q4 FY23



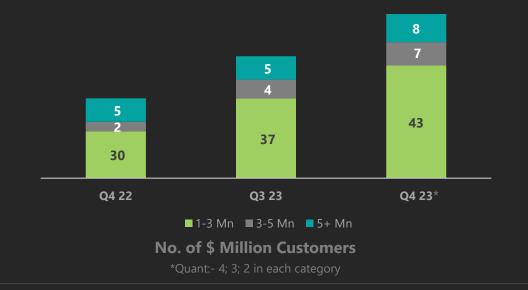


23.9% Normalized 24.8% 23.8% - 20.7% 14.4 13.8 \*13.6 -5.9% QoQ -1.9% YoY Q3 FY23 Q4 FY22 Q4 FY23 EBITDA\*\* in \$ Mn \*Including Quant: \*\*Before OI and FX 16.5% Normalized 17.5% 16.6% 10.0 \* 9.2 14.0% 9.7 -8.4% QoQ -5.5% YoY Q4 FY22 Q3 FY23 Q4 FY23 PAT in \$ Mn \*Including Quant:

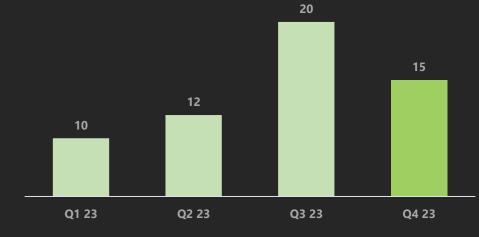
SONATA

### International Business: Revenue Growth

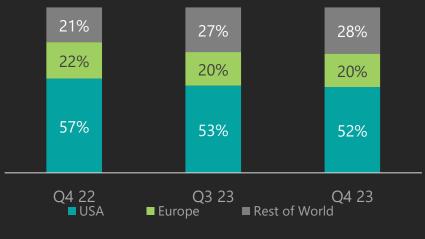








New Customers added



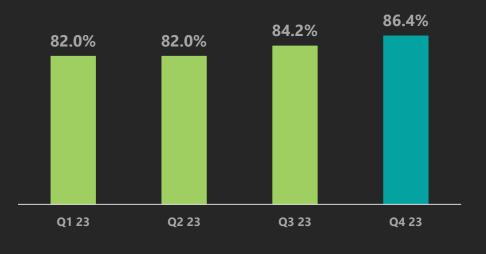
**Revenue by Geography** 



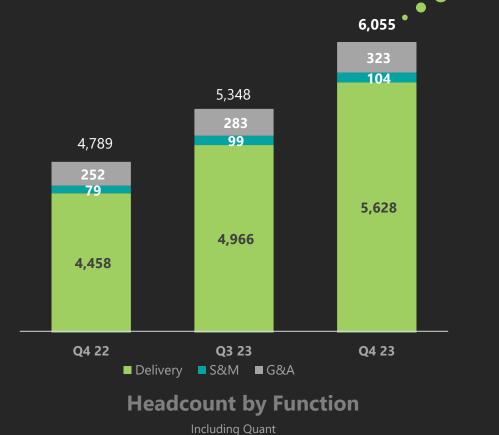
## International Business: Operational Performance

13% QoQ 26% YoY

SONATA



Utilization

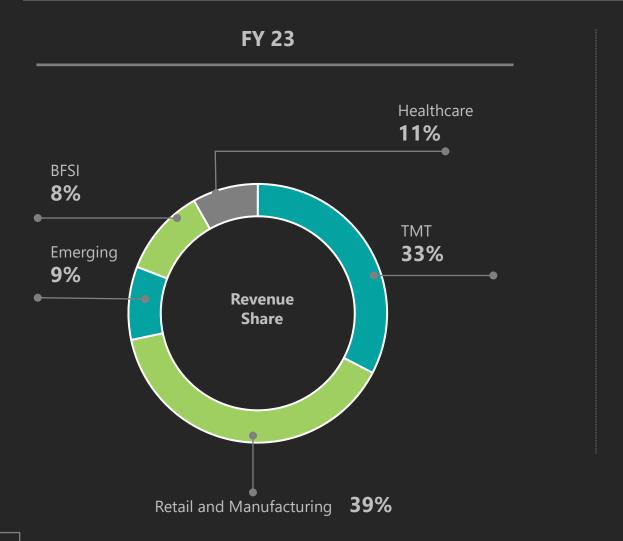


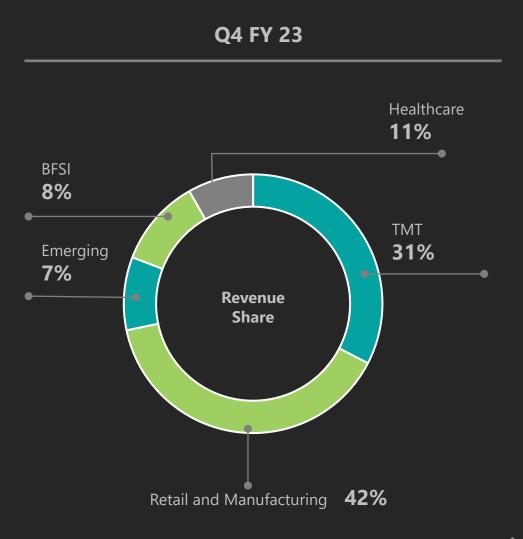
PLAY BIG

## International Business: Vertical Mix



Revenue by Verticals

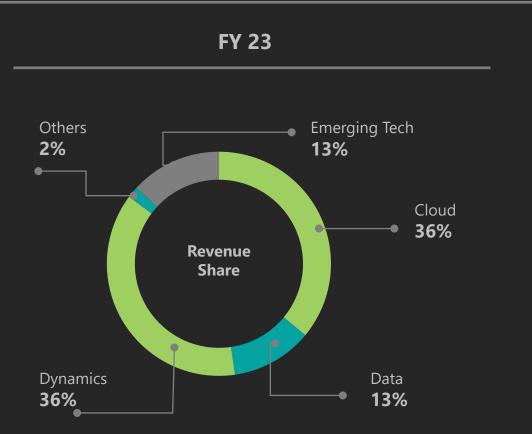


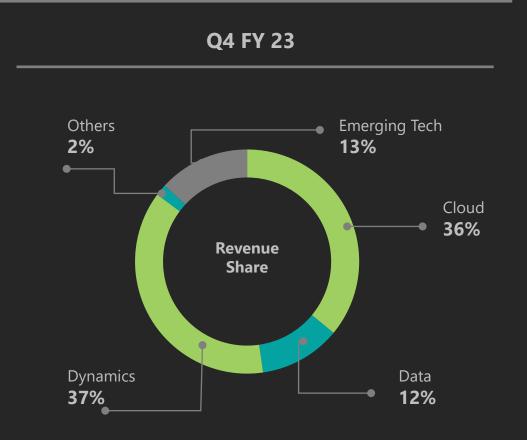


## International Business: Solutions Mix



Revenue by Top GTMs







# Domestic Business:– Delivering Consistently Strong Growth With Industry Leading ROCE





# SONATA SOFTWARE

The fastest growing firm in IT Services in the next 3-4 years

# **Thank You**



